

# **Instruction Manual**


# **Cuddle & Sing Elephant™**



# INTRODUCTION

Thank you for purchasing the  $\textbf{Cuddle \& Sing Elephant}^{\intercal M}$  .

This snuggly, friendly elephant features a variety of textures, a light-up heart button, colorful beads and more! The convenient strap allows you to take your elephant everywhere you go!



# INCLUDED IN THE PACKAGE

- Cuddle & Sing Elephant™
- · Quick Start Guide

#### WARNING

All packing materials such as tape, plastic sheets, packaging locks, removable tags, cable ties, cords and packaging screws are not part of this toy, and should be discarded for your child's safety.

#### NOTE

Please save this Instruction Manual as it contains important information.

#### **ATTENTION**

Pour la sécurité de votre enfant, débarrassez-vous de tous les produits d'emballage tels que rubans adhésifs, feuilles de plastique, attaches, étiquettes, cordons et vis d'emballage. Ils ne font pas partie du jouet.

#### NOTE

Il est conseillé de sauvegarder ce manuel d'utilisation car il comporte des informations importantes.

#### WARNING

Remove product from the Infant Carrier when the vehicle is moving.

#### ATTENTION

Retirer le jouet du porte-bébé ou du slège de l'enfant lorsque le véhicule est en mouvement.

## Unlock the packaging locks:

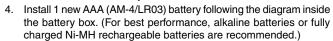


- 1 Turn the packaging locks 90 degrees counterclockwise several times.
- Pull out and discard the packaging locks.

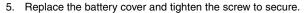
# **GETTING STARTED**

## **Battery Removal and Installation**

- 1. Make sure the unit is turned Off.
- Find the battery cover located on the back of the unit, use a screwdriver to loosen the screw, and then open the battery cover.
- 3. Remove the old battery by pulling up on one end of the battery.



⊖ AAALRO3/AM-4





## **WARNING:**

Adult assembly required for battery installation.

Keep batteries out of reach of children.



## ATTENTION:

Les piles ou accumulateurs doivent être installés par un adulte.

Tenir les piles ou accumulateurs hors de portée des enfants.

## IMPORTANT: BATTERY INFORMATION

- Insert batteries with the correct polarity (+ and -).
- Do not mix old and new batteries.
- Do not mix alkaline, standard (carbon-zinc) or rechargeable batteries.
- Only batteries of the same or equivalent type as recommended are to be used.
- Do not short-circuit the supply terminals.
- Remove batteries during long periods of non-use.
- Remove exhausted batteries from the toy.
- Dispose of batteries safely. Do not dispose of batteries in fire.



#### RECHARGEABLE BATTERIES

- Remove rechargeable batteries (if removable) from the toy before charging.
- Rechargeable batteries are only to be charged under adult supervision.
- Do not charge non-rechargeable batteries.

# PRODUCT FEATURES

## 1. On/Off/Volume Selector

To turn the unit **On**, slide the **On/Off/ Volume Selector** to the Low volume 

→ or High Volume 
→ position. You will hear a song, phrases and sounds. To turn the unit **Off**, slide the **On/Off/ Volume Switch** to the **Off** position.



#### 2. Automatic Shut-Off

To preserve battery life, the **Cuddle** & **Sing Elephant**™ will power down after each response. The unit can be turned on again by pressing the **Heart Button**.



## NOTE

If the unit powers down or if the light fades out during play, please install a new set of batteries.

# **ACTIVITIES**

## 1. Light-Up Heart Button

Press the **Heart Button** to hear songs, phrases, melodies and sounds. Press the **Heart Button** while a melody is playing to add fun sounds over the melody. The light will flash with the sounds.



# **MELODIES**

- 1. Are You Sleeping?
- 2. Boys and Girls Go Out to Play
- 3. Twinkle, Twinkle, Little Star
- 4. Clair de Lune
- 5. Humpty Dumpty
- 6. One, Two, Buckle My Shoe
- 7. Cradle Song
- 8. Bicycle Built for Two
- 9. Do You Know the Muffin Man?
- 10. Brahms Lullaby
- 11. Little Robin Red Breast
- 12. Rock-A-Bye Baby
- 13. Winkum, Winkum
- 14. Little Boy Blue
- 15. Little Bo-Peep

# **SONG LYRICS**

#### Song 1

I wave my trunk in the air.

I swish my tail everywhere.

I'm walking through the forest.

Come sing and play with me.

## Song 2

I'm a strong elephant.

Who loves singing and marching around.

## Song 3

Little one, little one, you're my best friend.

Touch my trunk, and feel my ears,

We will laugh and play.

# **CARE & MAINTENANCE**

- 1. Keep the unit clean by wiping it with a slightly damp cloth.
- Keep the unit out of direct sunlight and away from any direct heat sources.
- Remove the batteries if the unit will not be in use for an extended period of time.
- 4. The soft fabric elephant is surface washable only.
- Do not drop the unit on a hard surface and do not expose the unit to moisture or water.

## **TROUBLESHOOTING**

If for some reason the unit stops working or malfunctions, please follow these steps:

- 1. Please turn the unit Off.
- 2. Interrupt the power supply by removing the batteries.
- 3. Let the unit stand for a few minutes, then replace the batteries.
- 4. Turn the unit **On**. The unit should now be ready to play again.
- 5. If the unit still does not work, install a new set of batteries.

#### IMPORTANT NOTE:

If the problem persists, please call our **Consumer Services Department** at **1-800-521-2010** in the U.S. or **1-877-352-8697** in Canada, or by going to our website at **vtechkids.com** and filling out our **Contact Us** form located under the **Customer Support** link. A service representative will be happy to help you. Creating and developing VTech products is accompanied by a responsibility that we take very seriously. We make every effort to ensure the accuracy of the information, which forms the value of our products. However, errors sometimes can occur. It is important for you to know that we stand behind our products and encourage you to contact us with any problems and/or suggestions you might have. A service representative will be happy to help you.

#### NOTE

This equipment has been tested and found to comply with the limits for a Class B digital device, pursuant to Part 15 of the FCC Rules. These limits are designed to provide reasonable protection against harmful interference in a residential installation. This equipment generates, uses and can radiate radio frequency energy and, if not installed and used in accordance with the instructions, may cause harmful interference to radio communications. However, there is no guarantee that interference will not occur in a particular installation. If

this equipment does cause harmful interference to radio or television reception, which can be determined by turning the equipment off and on, the user is encouraged to try to correct the interference by one or more of the following measures:

- Reorient or relocate the receiving antenna.
- Increase the separation between the equipment and receiver.
- Connect the equipment into an outlet on a circuit different from that to which the receiver is connected.
- Consult the dealer or an experienced radio/TV technician for help.

### CAUTION

Changes or modifications not expressly approved by the party responsible for compliance could void the user's authority to operate the equipment.

## Supplier's Declaration of Conformity

47 CFR § 2.1077 Compliance Information

Trade Name: VTech®
Model: 5667

Product Name: Cuddle & Sing Elephant™

Responsible Party: VTech Electronics North America, L.L.C

Address: 1156 W. Shure Drive, Suite 200

Arlington Heights, IL 60004

Website: vtechkids.com

THIS DEVICE COMPLIES WITH PART 15 OF THE FCC RULES. OPERATION IS SUBJECT TO THE FOLLOWING TWO CONDITIONS: (1) THIS DEVICE MAY NOT CAUSE HARMFUL INTERFERENCE, AND (2) THIS DEVICE MUST ACCEPT ANY INTERFERENCE RECEIVED, INCLUDING INTERFERENCE THAT MAY CAUSE UNDESIRED OPERATION.

# Visit our website for more information about our products, downloads, resources and more.

# vtechkids.com vtechkids.ca

Read our complete warranty policy online at vtechkids.com/warranty vtechkids.ca/warranty

